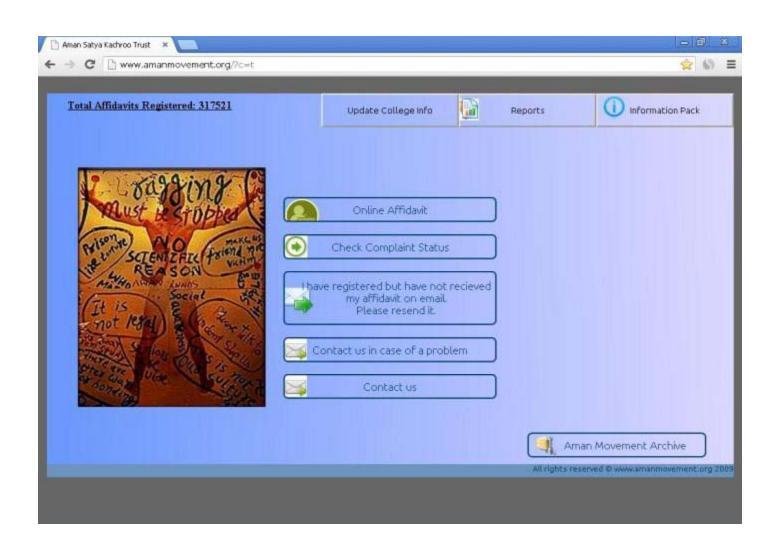
Step by Step Guide On

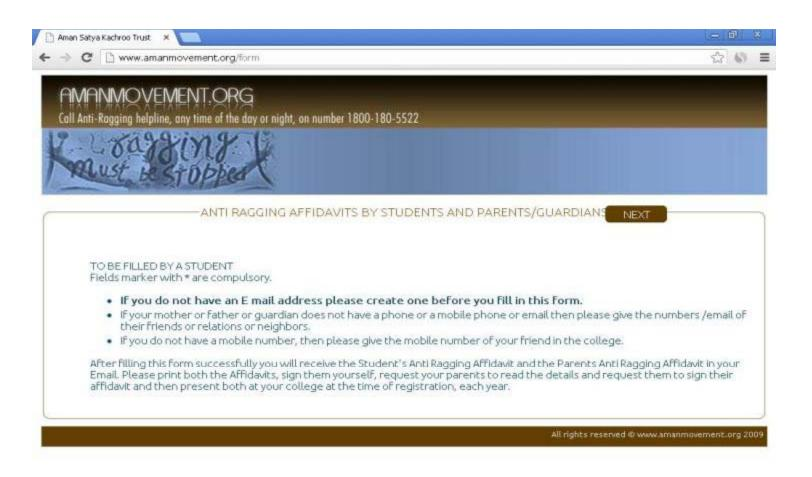
How To Fill An
Online Anti Ragging Affidavit
on

WWW.AMANMOVEMENT.ORG

Click – On Line Affidavit



Read Instructions & Click Next



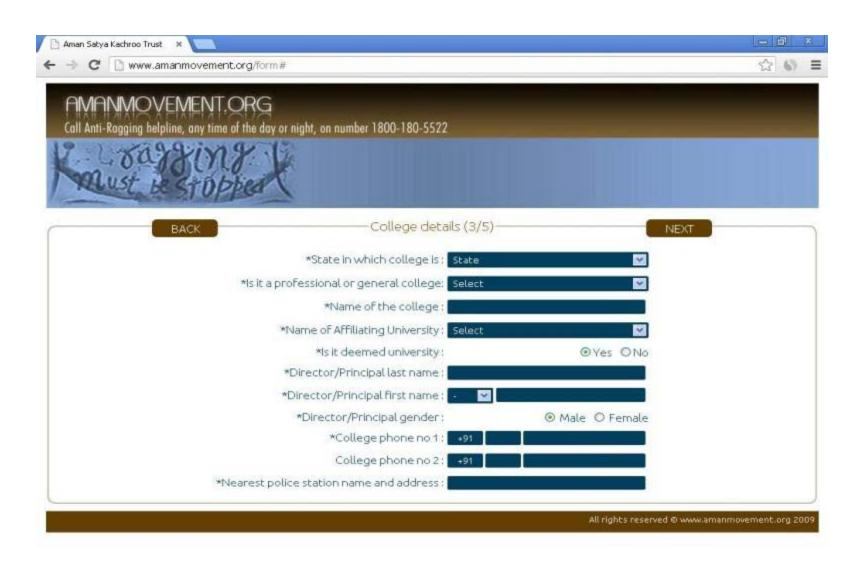
Fill personal details on page I/5 Click Next



Fill Page 2 for Parent/Guardian details. Click - Next



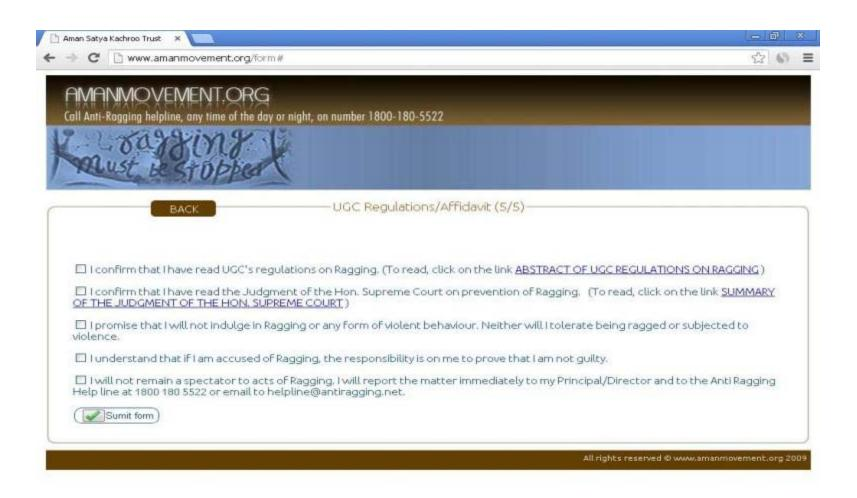
Page 3 is for College Details. Click - Next



Course details are on page 4. Click - Next



Page 5 deals with the crux of the matter.



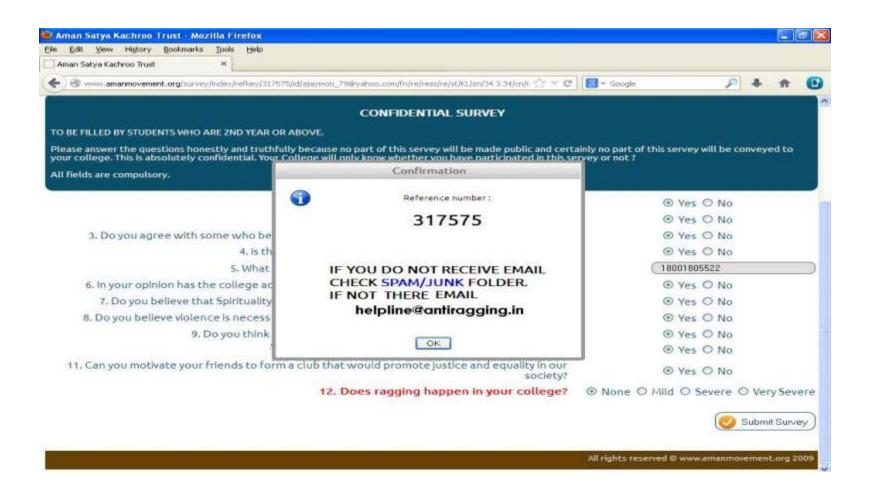
Click Tick Boxes & then Click the Submit Button

- Students must confirm that they have read the regulations and they understand it.
- If they have not read the regulations they can click on the given link & read it straightaway.
- They must promise that they will not participate in acts of Ragging & will not be mute spectators either.

Confidential Survey

- If you are not a first year student you will be asked to complete a form of Confidential Survey.
- This is completely Confidential. Students name will never be revealed to authorities.
- Students must fill this survey without any fear or favour.

Confidential Survey Form



Affidavits by E mail

- On successful completion a student will receive a Registration number by SMS and can also see it on the screen like 317575 in the previous screen.
- A copy of the Student's Affidavit & a Copy of the Parents Affidavit will be posted on student's E mail address.
- A student must sign his/her affidavit & request his/her parents/Guardians to sign their Affidavits. And then submit them in the College.

No Money is Involved

There is no need to get the affidavit signed by a Notary or an Oath Commissioner.

There is no need to get the affidavit printed on a Stamp Paper.

For More Information Visit-

http://amanmovement.org/Amendment.pdf

If a student does not receive the email

- I. Check SPAM/JUNK box
- 2. Apply for a duplicate on the home page
- 3. The form can be filled as many times as one likes.

24x7 Help Line

Free phone: 1800 180 55 22

E Mail: helpline@antiragging.in